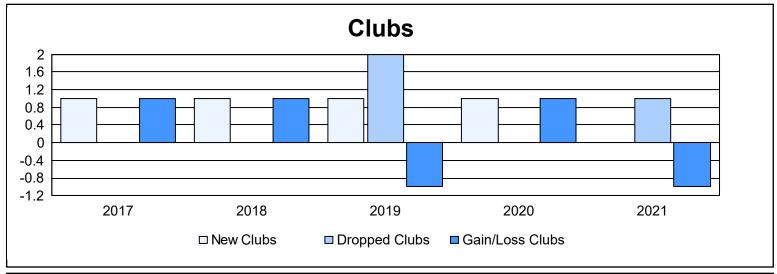
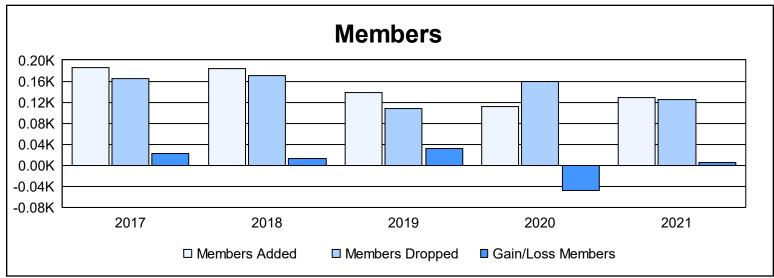
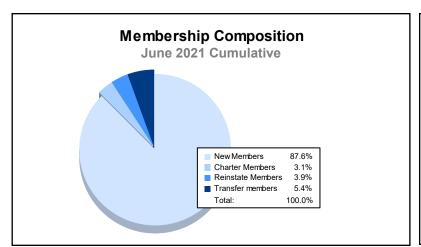
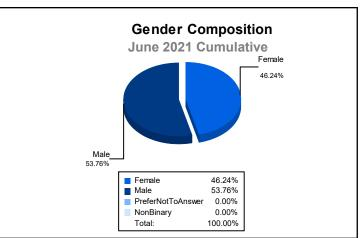
District 44 H As of June 2021 Cumulative

Year	New Clubs	Dropped Clubs	Gain/ Loss Clubs	New Members	Charter Members	Reinstate Members	Transfer Members	Total Member Added	Total Members Dropped	Gain/ Loss Members
2016-2017	1	0	1	154	24	6	2	186	164	22
2017-2018	1	0	1	139	34	1	9	183	170	13
2018-2019	1	2	-1	102	28	3	6	139	107	32
2019-2020	1	0	1	72	24	12	3	111	159	-48
2020-2021	0	1	-1	113	4	5	7	129	124	5
Average	1	1	0	116	23	5	5	150	145	5









MBR0065 Page 2 of 2 5/10/2022 2:54:09AM